

INVESTMENT REPORT & FACT SHEET

FUND OVERVIEW

The Montgomery Global Fund employs a highly disciplined, bottom-up, value style and typically invests in 15 to 30 high conviction stocks listed on major global stock exchanges. The focus of The Fund is on investing in what Montgomery Global regards as high quality businesses with attractive prospects trading at a discount to their estimated intrinsic value. The Fund has the flexibility to retain a reasonable level of cash, with a "soft" 30 per cent limit. The Fund will generally be currency unhedged but we can put in place strategies aimed at protecting investor capital against currency fluctuations if we predict material upside to the Australian dollar.

The Fund aims to deliver superior positive returns when suitable investment opportunities are abundant, and to preserve capital through cash allocations when an insufficient number of company names are appealing.

FUND FACTS

INVESTMENT MANAGER

Montgomery Global Investment Management Pty Ltd

The Montgomery Global Fund aims to outperform the index over a rolling 5-year period.

BENCHMARK

MSCI World Net Total Return Index, in Australian dollars.

FUND CONSTRUCTION

The Fund will typically invest in a portfolio of 15-30 highconviction stocks listed on the major global stock exchanges. Cash typically ranges from 0%-30%, but can be exceeded in certain situations.

FHT0036AU

RECOMMENDED

INVESTMENT TIMEFRAME

5 years

MINIMUM INITIAL **INVESTMENT**

\$25,000

INCEPTION DATE

1 JULY 2015

FUND SIZE

\$96.6M

MANAGEMENT FEE

1.29% per annum, inclusive of GST/RITC.

PERFORMANCE FEES

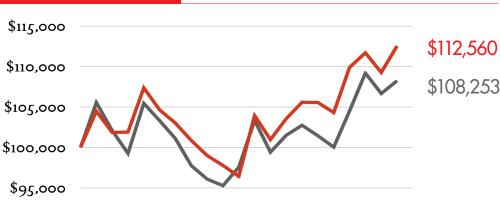
15.38% of the total return of The Fund that is in excess of its Benchmark. No performance fee is payable until any previous periods of underperformance has been made up.

APPLICATION & REDEMPTION PRICES

montinvest.com/mgf

PERFORMANCE GRAPH

Montgomery Global Fund MSCI World Net Total Return Index



\$90,000 1 July 2015

30 May 2016

28 February 2017

CONTACT DETAILS

INVESTORS

Dean Curnow

t 02 8046 5019

e dcurnow@montinvest.com

ADVISERS, RESEARCHERS AND PLATFORMS

Scott Phillips

(NSW, ACT & QLD)

- t 02 8046 5005
- e sphillips@montinvest.com

David Denby

(VIC, TAS, SA & WA)

- t 0455 086 484
- e ddenby@montinvest.com

PORTFOLIO PERFORMANCE

(to 28 February 2017, after all fees)

	INCOME	CAPITAL GROWTH	MONTGOMERY GLOBAL FUND	MSCI WORLD NET TOTAL RETURN INDEX ¹	OUT/UNDER PERFORMANCE
1 month	0.00%	3.00%	3.00%	1.48%	1.52%
3 months	0.00%	2.41%	2.41%	3.57%	-1.16%
6 months	0.00%	6.59%	6.59%	5.35%	1.24%
12 months	0.00%	13.69%	13.69%	12.65%	1.04%
Since inception ²	0.00%	12.56%	12.56%	8.25%	4.31%
Compound annual return (since inception) ²	0.00%	7.36%	7.36%	4.87%	2.49%
1) In Australian dollars		•	•	•	



2) Inception: 1 July 2015

FUND COMMENTARY

The Montgomery Global Fund increased by 3.00%, net of fees, in the month of February. This compared favourably to the MSCI World Total Return Index (the Benchmark) which increased by 1.48% over the same period, in Australian dollar terms. Since inception, The Fund was up by 12.56%, net of fees, versus the Benchmark which has delivered 8.25% over the same period, in Australian dollar terms.

Global markets continued to rally in February as optimism over a businessfriendly Trump Administration continued to persist. The MSCI Total Return Index increased by 2.8% in US dollar terms in February. And this was after adding 2.4% in the month of January. These are sharp increases. And we are not necessarily convinced these increases are justified by the fundamentals.

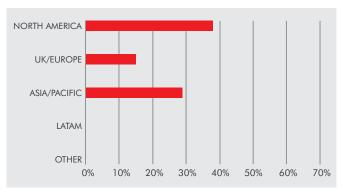
In a recent address to the National Press Club, Australian political journalist, Chris Uhlmann, suggested that we were living in a time in which "emotion trumps reason." The pun was surely intended. And we suspect these words may turn out to be a fair representation of the global equity markets at present. As such, we continue to hold a meaningful cash position, to the tune of 17.6% of the portfolio.

We seek to insulate investors against global uncertainty by owning businesses whose value is driven by resilient demand drivers; and whose market price is materially less than our assessment of intrinsic value. As we round out the December year-end reporting season, we are delighted to report that the businesses we own on behalf of our clients are performing exceptionally well - and, importantly, at levels above market-implied expectations.

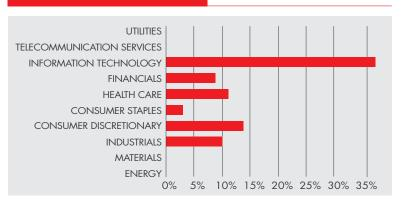
TOP COMPLETED HOLDINGS* (TCH) (at 28 February 2017, out of 19 holdings)

COMPANY NAME	COUNTRY OF DOMICILE	MARKET CAP (\$USDM)	WEIGHT (%)
Playtech	IM	3,522	7.0
REA Group	AU	5,710	6.6
Alibaba	CN	256,764	5.7
Apple	US	718,724	5.3
Tencent	CN	252,746	5.2
Airbus	FR	56,763	5.0
China Life	CN	100,596	4.8
Insperity	US	1,748	4.7
Gentex Corp	US	6,042	4.6
Facebook	US	391,708	4.6
PORTFOLIO MEDIAN		56,763	4.6
Total equity weighting			82.4
Total cash weighting			17.6

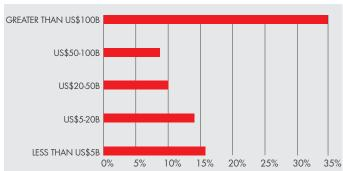
GEOGRAPHIC - COUNTRY OF DOMICILE



GICS SECTOR INDUSTRY EXPOSURE



MARKET CAPITALISATION EXPOSURE



PLATFORMS WE ARE ON: Netwealth IDPS 🚐

#Portfolio Performance is calculated after fees and costs, including the investment management fee and performance fee, but excludes the buy/sell spread. All returns are on a pre-tax basis. This report was prepared by Montgomery Global Investment Management Ply Ltd, (ACN 604 878 533) (CAR) #001 007 050 (Montgomery) the investment manager of the Montgomery Global Fund. The responsible entity of the Fund is Fundhost Limited (ABN 69 092 517 087) (AFSL No: 233 045) (Fundhost). This document has been prepared for the purpose of providing general information, without taking account your particular objectives, financial circumstances or needs. You should obtain and consider a copy of the Product Disclosure Statement (PDS) relating to the Fund before making a decision to invest. While the information in this document has been prepared with all reasonable care, neither Fundhost nor Montgomery makes any representation or warranty as to the accuracy or completeness of any statement in this document including any forecasts. Neither Fundhost nor Montgomery guarantees the performance of the Fund or the repayment of any investor's capital. To the extent permitted by law, neither Fundhost nor Montgomery, including their employees, consultants, advisers, officers or authorised representatives, are liable for any loss or damage arising as a result of reliance placed on the contents of this document. Past performance is not indicative of future performance.



^{*}Top Completed Holdings are businesses we own but are not actively buying or selling at the time of writing.