

INVESTMENT REPORT & FACT SHEET

FUND OVERVIEW

The Montgomery Global Fund employs a highly disciplined, bottom-up, value style and typically invests in 15 to 30 high conviction stocks listed on major global stock exchanges. The focus of The Fund is on investing in what Montgomery Global regards as high quality businesses with attractive prospects trading at a discount to their estimated intrinsic value. The Fund has the flexibility to retain a reasonable level of cash, with a "soft" 30 per cent limit. The Fund will generally be currency unhedged but we can put in place strategies aimed at protecting investor capital against currency fluctuations if we predict material upside to the Australian dollar.

The Fund aims to deliver superior positive returns when suitable investment opportunities are abundant, and to preserve capital through cash allocations when an insufficient number of company names are appealing.

FUND FACTS

INVESTMENT MANAGER

Montgomery Global Investment Management Pty Ltd

The Montgomery Global Fund aims to outperform the index over a rolling 5-year period.

BENCHMARK

MSCI World Net Total Return Index, in Australian dollars.

FUND CONSTRUCTION

The Fund will typically invest in a portfolio of 15-30 highconviction stocks listed on the major global stock exchanges. Cash typically ranges from 0%-30%, but can be exceeded in certain situations.

FHT0036AU

RECOMMENDED

INVESTMENT TIMEFRAME

5 years

MINIMUM INITIAL **INVESTMENT**

\$25,000

INCEPTION DATE

1 JULY 2015

FUND SIZE

\$92.3M

MANAGEMENT FEE

The 1.29% per annum, inclusive of GST/RITC.

PERFORMANCE FEES

15.38% of the total return of The Fund that is in excess of its Benchmark. No performance fee is payable until any previous periods of underperformance has been made up.

APPLICATION & REDEMPTION PRICES

montinvest.com/mgf

PERFORMANCE GRAPH





\$115,000 \$110,000 \$105,000 \$104,523 \$100,000 \$95,000

\$90,000 1 July 2015

31 March 2016

30 November 2016

CONTACT DETAILS

INVESTORS

Dean Curnow

t 02 8046 5019

e dcurnow@montinvest.com

ADVISERS, RESEARCHERS AND PLATFORMS

Scott Phillips

(NSW, ACT & QLD)

- t 02 8046 5005
- e sphillips@montinvest.com

David Denby

(VIC, TAS, SA & WA)

- t 0455 086 484
- e ddenby@montinvest.com

PORTFOLIO PERFORMANCE

(to 30 November 2016, after all fees)

	INCOME	CAPITAL GROWTH	MONTGOMERY GLOBAL FUND	MSCI WORLD NET TOTAL RETURN INDEX¹	OUT/UNDER PERFORMANCE
1 month	0.00%	5.36%	5.36%	4.47%	0.89%
3 months	0.00%	4.08%	4.08%	1.72%	2.36%
6 months	0.00%	5.74%	5.74 %	1.14%	4.60%
12 months	0.00%	5.03%	5.03%	1.16%	3.87%
Since inception ²	0.00%	9.91%	9.91%	4.52%	5.39%
Compound annual return (since inception) ²	0.00%	6.90%	6.90%	3.17%	3.73%
1) In Australian dollars		•	•	•	



2) Inception: 1 July 2015

FUND COMMENTARY

In the month of November, the Montgomery Global Fund increased by 5.36%, net of fees. This compared to the MSCI World Total Return Index (the Benchmark) which increased by 4.47%, in Australian dollar terms. Since inception, the Fund was up 9.91%, net of fees, versus the Benchmark which has delivered 4.52% over the same period, in Australian dollar terms.

The month of November included the surprise victory of Donald Trump in the US general election. Even more surprising was the combination of Trump's victory with the Republicans taking control of the Congress. While global equity markets initially sold off sharply on the news, these losses were rapidly reversed in the days and weeks to follow. Expectations of corporate tax cuts and potentially higher economic growth drove US equity prices and future inflation expectations.

In addition to a strong US equity market, the US dollar strengthened against most other major currencies, including the Australian dollar. The Fund's strategic positioning towards high quality US dollar-denominated earnings streams benefited investors in this environment.

Individual stocks that performed particularly well during the month included major US health insurer, Aetna (NYSE: AET); major US bank, Wells Fargo (NYSE: WFC); and leading US video gaming designer, Take-Two Interactive (NASDAQ: TTWO). All of these stocks increased by double-digit percentages during the month of November.

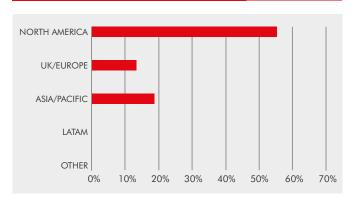
Offsetting these gains were some frustrating losses. The most significant of these related to CVS Health (NYSE: CVS) which reported an unexpected contract loss during its quarterly earnings announcement.

TOP COMPLETED HOLDINGS* (TCH) (at 30 November 2016, out of 24 holdings)

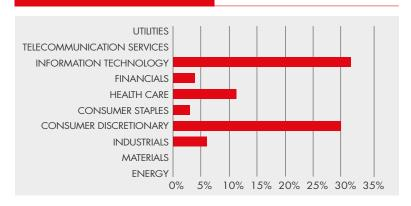
COMPANY NAME	COUNTRY OF DOMICILE	MARKET CAP (\$USDM)	WEIGHT (%)
REA Group	AU	5,072	5.2
Playtech	IM	3,446	5.1
Apple	US	589,327	5.0
Ross Stores	US	26,805	4.9
Take-Two Interactive	US	4,261	4.9
Alibaba	CN	234,606	4.4
Essilor	FR	23,256	4.1
Aetna	US	45,912	4.1
Wells Fargo	US	265,780	3.7
Microsoft	US	468,543	3.7
PORTFOLIO MEDIAN		47,754	3.6
Total equity weighting			86.0
Total cash weighting			14.0
Aetna Wells Fargo Microsoft PORTFOLIO MEDIAN Total equity weighting	US US	45,912 265,780 468,543	4.1 3.7 3.7 3.6 86.0

^{*}Top Completed Holdings are businesses we own but are not actively buying or selling at the time of writing.

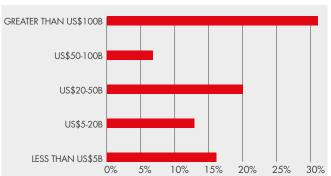
GEOGRAPHIC - COUNTRY OF DOMICILE



GICS SECTOR INDUSTRY EXPOSURE



MARKET CAPITALISATION EXPOSURE



PLATFORMS WE ARE ON: Netwealth IDPS ==

#Portfolio Performance is calculated after fees and costs, including the investment management fee and performance fee, but excludes the buy/sell spread. All returns are on a pre-tax basis. This report was prepared by Montgomery Global Investment Management Pty Ltd, (ACN 604 878 533) (CAR) #001 007 050 (Montgomery) the investment manager of the Montgomery Global Fund. The responsible entity of the Fund is Fundhost Limited (ABN 69 092 517 087) (AFSL No: 233 045) (Fundhost). This document has been prepared for the purpose of providing general information, without taking account your particular objectives, financial circumstances or needs. You should obtain and consider a copy of the Product Disclosure Statement (PDS) relating to the Fund before making a decision to invest. While the information in this document has been prepared with all reasonable care, neither Fundhost nor Montgomery makes any representation or warranty as to the accuracy or completeness of any statement in this document including any forecasts. Neither Fundhost nor Montgomery guarantees the performance of the Fund or the repayment of any investor's capital. To the extent permitted by law, neither Fundhost nor Montgomery, including their employees, consultants, advisers, officers or authorised representatives, are liable for any loss or damage arising as a result of reliance placed on the contents of this document. Past performance is not indicative of future performance.

