## polen capital

## Polen Capital Global Growth Fund Class B Units

Investment Report & Fact Sheet

#### April 2025

#### **Fund Overview**

Polen's Global Growth strategy seeks to achieve long-term growth by building a concentrated portfolio of outstanding global businesses. Polen Capital (Polen) believe that consistent earnings growth is the primary driver of intrinsic value and long-term stock appreciation. Polen seeks to invest in companies they identify as having a durable earnings profile driven by a sustainable competitive advantage, financial strength, proven management teams and powerful products/services.

By thinking and investing like a business owner and taking a long-term investment approach, Polen believe that clients will best benefit from targeted steady compounding returns expected to be generated by the companies held in the portfolio. Returns are not guaranteed.

#### **Fund Facts**

#### Investment Manager

Montgomery Investment Management Pty Ltd

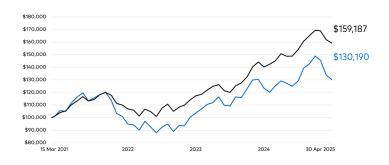
#### Objective

The Fund aims to outperform the benchmark, over a rolling five-year period, net of fees.

#### Benchmark

MSCI ACWI Net Total Return Index, in Australian Dollars

#### Polen Capital Global Growth Fund Performance



#### Fund Construction

The Fund typically invests in a portfolio of 25 to 35 high quality global businesses with competitive advantages. APIR FHT1389AU Portfolio Managers Damon Ficklin Bryan Power Recommended Investment Timeframe At least 5 years Minimum Initial Investment A\$25,000 Inception Date 15 March 2021 Aggregate Fund Size \$38.5M

#### Management Fees and Costs

Up to 0.90% per annum of the net asset value of The Fund

#### Performance Fees

15.05% of the excess total return of The Fund (after management fees and expenses have been deducted) above the Fund's benchmark.

#### **Application & Redemption Prices**

montinvest.com/advisers/polencapital-global-growth-fund/

#### Polen Capital Global Growth Strategy Performance – AUD adjusted\*



\*Source: Montgomery/Archer. The Fund's inception date is 15 March 2021. Performance for prior periods is based on the actual performance of the Polen Capital Global Growth strategy managed by Polen Capital since 31 December 2014, adjusted for fees and converted to AUD and assumes all distributions are reinvested. The Fund invests using the identical strategy to the Polen Capital Global Growth Strategy and is advised by the same investment management team managing to the same investment objectives. Past performance is not a reliable indicator of future performance.

#### Portfolio Performance

(to 30 April 2025, after all fees)

	1 month	3 months	6 months	1 year	3 years (p.a.)	Since Inception (15 Mar 2021)	Compound Annual Return (CAR) Since Inception	Strategy CAR Since Inception*	Strategy Return Since Inception*
Polen Capital Global Growth Fund	-2.70%	-12.59%	0.77%	5.42%	11.14%	30.19%	6.60%	12.41%	234.72%
MSCI ACWI (AUD)	-1.70%	-6.06%	3.26%	13.50%	14.19%	59.19%	11.93%	11.51%	208.05%
Out/Underperformance	-1.00%	-6.53%	-2.49%	-8.08%	-3.05%	-29.00%	-5.33%	0.90%	26.67%

Portfolio Performance is calculated after fees and costs, including the Investment management fee and Performance fee, but excludes the buy/sell spread. All returns are on a pre-tax basis.

Platforms we are on: BT Panorama 🖙 HUB24 🚌 Netwealth

Investment Manager Montgomery Investment Management Pty Ltd | ABN 73 139 161 701 | AFSL 354 564 | www.montinvest.com | E: office@montinvest.com Responsible Entity Fundhost Limited | ABN 69 092 517 087 | AFSL 233 045 | T: 02 8223 5400 | www.fundhost.com.au | E: admin@fundhost.com.au

# polen capital

## Polen Capital Global Growth Fund Class B Units

### Investment Report & Fact Sheet

April 2025

#### **Fund Commentary**

During April, global markets experienced significant volatility driven by historic uncertainty due to the Trump administration's policy actions. The onset of worse-than-feared "reciprocal tariffs" and rising geopolitical tensions stoked growing concerns of an economic slowdown and recession. Amidst this, investors continued to favor low-volatility stocks while highbeta growth names sold off in the first week of the month. The selloff reversed as abruptly as it began following the announcement of a 90-day pause on reciprocal tariffs for most countries, prompting a historic rally on 09 April and generating positive momentum into month-end.

For April 2025, the Polen Capital Global Growth Fund (the Fund) declined by 2.70 per cent in Australian Dollars, while the benchmark the MSCI ACWI Net Total Return Index fell by 1.70 per cent in Australian dollars.

The Fund underperformed the benchmark for the period partly due to weaker security selection in Financials and Health Care, partially offset by stronger selection in Technology. From a sector relative standpoint, having zero exposure to Energy was the most notable positive contributor, while the overweight to Health Care and underweight to Consumer Staples weighed on performance.

The top absolute contributors to performance in April were MercadoLibre, SAP, and Shopify. The bottom absolute detractors were Aon, Thermo Fisher Scientific, and ICON Plc.

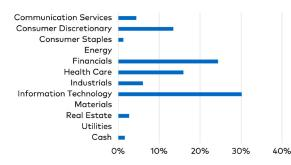
During the month the Fund initiated new positions in IDEXX Laboratories (global leader in pet diagnostics with leading offerings for in-clinic diagnostics and out-of-clinic reference labs; highly recurring and profitable business model and attractive runway with tailwinds behind pet ownership and the "humanization of pets") and Starbucks (credible turnaround plan that is multi-pronged, sensible, achievable).

The Fund also added to its positions in Shopify and Adyen (both opportunistic additions amidst market volatility). The Fund also trimmed its positions in Microsoft, Workday, Sage Group, Siemens Healthineers, Accenture, ADP, Visa and Mastercard.

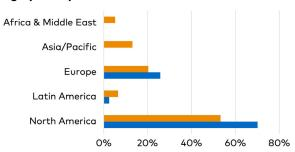
Expectations entering 2025 were as high as we have seen in years - a marked contrast to the past two. Early optimism around American exceptionalism has faded amid rising uncertainty from tariffs and executive actions. This mix of elevated expectations and historic uncertainty has softened the market backdrop, particularly for investors aligned with the past year's dominant themes of artificial intelligence (AI) and post-election optimism for a strengthening economy. Polen Capital maintain a long-term approach, rather than tactically positioning the Fund around emerging narratives or macroeconomic trends.

Top Completed Holdings (to 30 April 2025)				Contact Details	
Sector	Country of Domicile	Market Cap US\$ B	Weight (%)	Advisors, researchers and platforms	
Consumer Discretionary	United States	1,958	7.2	Scott Phillips, Head of Distribution	
Industrials	United States	13	5.1	Telephone: (02) 8046 5005 Email: sphillips@montinvest.com	
Financials	United Kingdom	77	5.0	Dean Curnow, National Account Manager	
Financials	United States	690	5.0	Telephone: (02) 8046 5019	
Financials	United States	498	5.0	Email: dcurnow@montinvest.com	
Information Technology	United States	123	5.0	David Denby, National Account Manager Telephone: 0455 086 484 Email: ddenby@montinvest.com	
Information Technology	United States	2,938	4.8		
Communication Services	United States	1,939	4.4	Michael Gallagher, National Account Manager	
Information Technology		355	4.4	Telephone: 0409 771 306	
Health Care	United States	227	4.3	Email: mgallagher@montinvest.com	
	Sector Consumer Discretionary Industrials Financials Financials Financials Information Technology Information Technology Communication Services Information Technology	SectorCountry of DomicileConsumer DiscretionaryUnited StatesIndustrialsUnited StatesFinancialsUnited KingdomFinancialsUnited StatesFinancialsUnited StatesInformation TechnologyUnited StatesInformation TechnologyUnited StatesCommunication ServicesUnited StatesInformation TechnologyGermany	SectorCountry of DomicileMarket Cap US\$ BConsumer DiscretionaryUnited States1,958IndustrialsUnited States13IndustrialsUnited States13FinancialsUnited Kingdom77FinancialsUnited States690FinancialsUnited States498Information TechnologyUnited States2,938Communication ServicesUnited States1,939Information TechnologyGermany355	SectorCountry of DomicileMarket Cap US\$ BWeight (%)Consumer DiscretionaryUnited States1,9587.2IndustrialsUnited States135.1FinancialsUnited Kingdom775.0FinancialsUnited States6905.0FinancialsUnited States4985.0Information TechnologyUnited States1235.0Information TechnologyUnited States2,9384.8Communication ServicesUnited States1,9394.4	

#### GICS Sector Exposure



#### **Geographic Exposure**



Revenue Region

This report was prepared by Montgomery Investment Management Pty Ltd, AFSL No: 354564 ('Montgomery') the investment manager of Polen Capital Global Growth Fund (ARSK: 647 518 723) (Fund). The Responsible Entity of the Fund is Fundinset Limited (ABN 69 092 517 087) (AFSL No: 333 045) ('Fundhost'). This report has been prepared for the purpose of providing general information, without taking into account your particular objectives, financial circumstances or needs. You should obtain and consider a copy of the Product Disclosure Document ('PDS') relating to the Fund before making a decision to invest. The PDS and and Target Market Determination ('TMD') are available here: https://www.montinvest.com/advisers/polen-capital-global-growth-fund/ and https://investwith.montinvest.com/advisers/polen-capital-global-growth-fund/ an

Investment Manager Montgomery Investment Management Pty Ltd | ABN 73 139 161 701 | AFSL 354 564 | www.montinvest.com | E: office@montinvest.com Responsible Entity Fundhost Limited | ABN 69 092 517 087 | AFSL 233 045 | T: 02 8223 5400 | www.fundhost.com.au | E: admin@fundhost.com.au