

Polen Capital Global Growth Fund Class B Units

Investment Report & Fact Sheet

January 2024

Fund Overview

Polen's Global Growth strategy seeks to achieve long-term growth by building a concentrated portfolio of outstanding global businesses. Polen Capital (Polen) believe that consistent earnings growth is the primary driver of intrinsic value and long-term stock appreciation. Polen seeks to invest in companies they identify as having a durable earnings profile driven by a sustainable competitive advantage, financial strength, proven management teams and powerful products/services.

By thinking and investing like a business owner and taking a long-term investment approach, Polen believe that clients will best benefit from targeted steady compounding returns expected to be generated by the companies held in the portfolio. Returns are not guaranteed.

Fund Facts

Investment Manager

Montgomery Investment Management Pty Ltd

Objective

The Fund aims to outperform the benchmark, over a rolling five-year period, net of fees.

Benchmark

MSCI ACWI Net Total Return Index, in Australian Dollars

Fund Construction

The Fund typically invests in a portfolio of 25 to 35 high quality global businesses with competitive advantages.

APIR

FHT1389AU

Portfolio Managers

Damon Ficklin Bryan Power

Recommended Investment Timeframe

At least 5 years

Minimum Initial Investment

A\$25,000

Inception Date

15 March 2021

Aggregate Fund Size

\$47.5M

Management Fees and Costs

Up to 0.90% per annum of the net asset value of The Fund

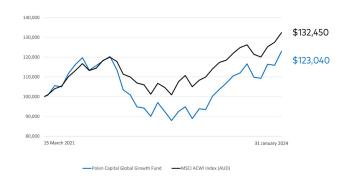
Performance Fees

15.05% of the excess total return of The Fund (after management fees and expenses have been deducted) above the Fund's benchmark.

Application & Redemption Prices

montinvest.com/advisers/polencapital-global-growth-fund/

Polen Capital Global Growth Fund Performance



Polen Capital Global Growth Strategy Performance – AUD adjusted*



*Source: Montgomery/Archer. The Fund's inception date is 15 March 2021. Performance for prior periods is based on the actual performance of the Polen Capital Global Growth strategy managed by Polen Capital since 31 December 2014, adjusted for fees and converted to AUD and assumes all distributions are reinvested. The Fund invests using the identical strategy to the Polen Capital Global Growth Strategy and is advised by the same investment management team managing to the same investment objectives. Past performance is not a reliable indicator of future performance.

Portfolio Performance

(to 31 January 2024, after all fees)

	1 month	3 months	6 months	1 year	2 years	Since Inception (15 Mar 2021)	Compound Annual Return (CAR) Since Inception	Strategy CAR Since Inception*	Strategy Return Since Inception*
Polen Capital Global Growth Fund	6.15%	12.58%	9.84%	31.07%	4.08%	23.04%	7.46%	13.52%	216.34%
MSCI ACWI (AUD)	3.83%	10.29%	6.09%	22.26%	6.05%	32.45%	10.25%	10.92%	156.31%
Out/Underperformance	2.32%	2.29%	3.75%	8.81%	-1.97%	-9.41%	-2.79%	2.60%	60.03%

Portfolio Performance is calculated after fees and costs, including the Investment management fee and Performance fee, but excludes the buy/sell spread. All returns are on a pre-tax basis.



Polen Capital Global Growth Fund Class B Units

Investment Report & Fact Sheet

January 2024

Fund Commentary

Global equities made a strong start to 2024, with the MSCI ACWI Net Total Return Index (the benchmark) increasing 3.83 per cent for the month of January in Australian dollars. In local currency terms, Japan was the strongest market, posting an 8.47 per cent return. As a contrast, China was exceptionally weak, declining 10.51 per cent as continued issues in the property sector led concerns.

Indeed, the once formidable property giant China Evergrande was handed a winding up order in Hong Kong late in the month with \$330 billion of debt outstanding. China aside, major central banks kept rates on hold and the prospect of near-term rate cuts receded, which saw bond yields generally sell off. Further tensions in the Middle East were supportive of oil prices with WTI (West Texas Intermediate crude oil is one of the world's highest quality oils, and serves as one of the main global oil benchmarks and is the underlying commodity for the NYMEX's oil futures contract) closing the month \$5 higher at \$75.85 per barrel.

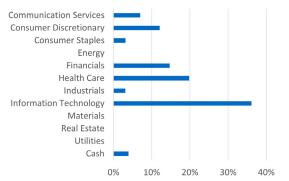
In January the Polen Capital Global Growth Fund increased by 6.15 per cent in Australian dollars, outperforming its benchmark by 2.29 per cent.

Sector allocation was positive over the month, with overweights to the Information Technology and Health Care sectors benefitting relative returns alongside the zero weighting to Materials. At a company level, the overweights to SAP and Novo Nordisk were positives as was the zero weighting to Tesla. Overweights to ICON and Siemens Healthineers detracted from relative returns as we did not holding Nvidia in the Portfolio. During the month, the Fund initiated a new position in Sage Group, a multinational enterprise software company based in England and sold its position in Nestle.

Continued on the next page...

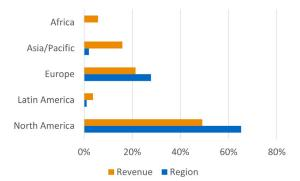
Top Completed Holdings Company Name	(to 31 January 2024) Sector	Country of Domicile	Market Cap US\$ B	Weight (%)	Contact Details — Advisors, researchers and platforms	
Amazon.com Inc	Consumer Discretionary	United States	1,612	9.3	Scott Phillips, Head of Distribution Telephone: (02) 8046 5005 Email: sphillips@montinvest.com	
Microsoft Corp	Information Technology	United States	2,954	7.7		
Alphabet Inc	Communication Services	United States	1,752	7.0		
SAP SE	Information Technology	Germany	214	5.9	Dean Curnow, National Account Manager Telephone: (02) 8046 5019	
Adobe Inc	lobe Inc Information Technology		279	5.4	Email: dcurnow@montinvest.com	
Workday Inc	y Inc Information Technology		77	5.2	— David Denby, National Account Manager	
Abbott Laboratories	Health Care	United States	196	4.8	Telephone: 0455 086 484	
Mastercard Inc	Financials	United States	420	4.5	– Email: ddenby@montinvest.com	
Visa Inc	Financials	United States	564	4.4	Michael Gallagher, National Account Manage Telephone: 0409 771 306 Email: mgallagher@montinvest.com	
ICON PLC	Health Care	United Kingdom	21			

GICS Sector Exposure



Platforms we are on: BT Panorama 🖨 HUB24 🖨 Netwealth

Geographic Exposure





Polen Capital Global Growth Fund Class B Units

Investment Report & Fact Sheet

January 2024

Fund Commentary

While the market remains dynamic, Polen Capital is confident that the Fund is well-positioned to deliver continued robust earnings per share (EPS) growth into 2024 and beyond. Polen Capital focus on secular growth companies offering differentiated products and services that they believe will perform well over time, regardless of the economic environment. While valuations have recovered this year, the portfolio's fundamentals remain sound. Polen Capital's long-term earnings growth expectations remain largely unchanged, and they plan to take advantage of volatility and potential pricing anomalies to build a more concentrated portfolio of their best investment ideas for the next five-plus years.

This report was prepared by Montgomery Investment Management Pty Ltd, AFSL No: 354564 ('Montgomery') the investment manager of Polen Capital Global Growth Fund (ARSN: 647 518 723) (Fund). The Responsible Entity of the Fund is Fundhost Limited (ABN 69 092 517 087) (AFSL No: 233 045) ('Fundhost'). This report has been prepared for the purpose of providing general information, without taking into account your particular objectives, financial circumstances or needs. You should obtain and consider a copy of the Product Disclosure Document ('PDS') relating to the Fund before making a decision to invest. The PDS and and Target Market Determination ('TMD') are available here: https://www.montinvest.com/pdivisers/polen-capital-global-growth-fund/ and https://investwith.montinvest.com/PolenCapital[GlobalGrowthFundBTMD While the information in this document has been prepared with all reasonable care, neither Fundhost nor Montgomery makes any representation or warranty as to the accuracy or completeness of any statement in this document including any forecasts. Neither Fundhost nor Montgomery guarantees the performance of the Fund or the repoyment of any investor's capital. To the extent permitted by law, neither Fundhost nor Montgomery, including their employees, consultants, advisers, officers or authorised representatives, are liable for any loss or damage arising as a result of reliance placed on the contents of this report. Past performance is not indicative of future performance.